

Family Connect PEER RELATIONSHIPS

WHO ARE MY REAL FRIENDS

JULY 11, 2021



Memory Verse: "A friend is always loyal, and a brother is born to help in time of need." Proverbs 17:17

POTD: Good friends are loyal

Review questions:

- 1. What does it mean to be loyal? Be there for friends even when it is not fun for you.
- 2. Give some examples of ways to be loyal? *Keep promises, be there for friends even when it is not fun for you etc.*
- 3. What are some actions that are not loyal? *Being unkind, making fun of friends etc.*
- 4. How is God loyal to us? He listens, forgives, keep His promises, sent Jesus to die for our sins.


Action steps for the week:

- 1. What can you do be loyal when your friend is upset? *Pray with them, ask them what they need etc.*
- 2. Who can you do to be loyal to someone this week? *Answers will vary*

Prayer

- 1. **Ask** kids to share things they'd like to pray about.
- 2. **Pray** together over the prayer requests. **Not sure what to** pray?

Pray this: God, thank you for caring about us. Thank you for being loyal to us and thank you or helping us be loyal friends. ! Jesus' name, amen.



P	ar	er	١t	Si	igi	าล	tυ	ıre	:
					$\mathbf{-}$				_

^{**}Return this paper signed by your parents and you can receive a prize.**



Write the POTD on the lines below.
Use your *PARENT CONNECT* handout to look up the POTD.



Name: _____ Sunday, July 11

Instructions:

- · Color the letters.
- Discover the POTD.
- Write it on the lines below.
- **Memorize** the POTD.
- Turn the page over and do the scripture.
- At the end of church, show A GXK leader your finished paper, both sides must be completed. A prize is waiting for you!!



Draw a picture of what this scripture means to you.

Proverbs 17:17 NLT

Look up the scripture. Write the scripture on the lines below.							

Instructions:

- Look up the scripture in your Bible.
- · Write the verse on the lines provided.
- **Draw** a picture under the scripture of what you think the scripture means.
- At the end of church, show a GXK leader your finished paper, both sides must be completed.
 A prize is waiting for you!!





Build your perfect Use the blank sprinkles to name Friendship Cupcake! other things you want in a friend. Color the sprinkles that describe what you want in a friend and then use them to STANDS UP decorate your FOR ME cupcake! SILLY FRIENDLY LIKES SPORTS LIKESTO FUNNY SHARES) HONEST NICE

When you find a slice of bread that is being friendly, add jelly to it by coloring it purple.






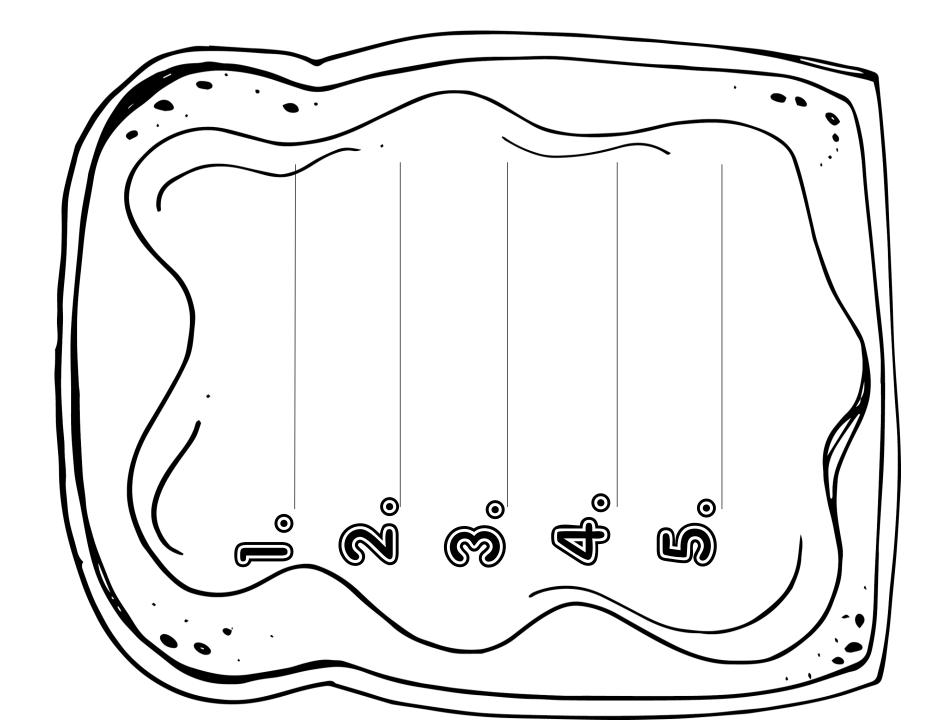








5 Ways to Make a Friend



Thank you for your purchase from Bringing Back Mayberry on TpT.

You can also find updates on my blog!



GRAPHICS THANKS TO:

Peanut Butter Jelly Images by DigiBonBons

